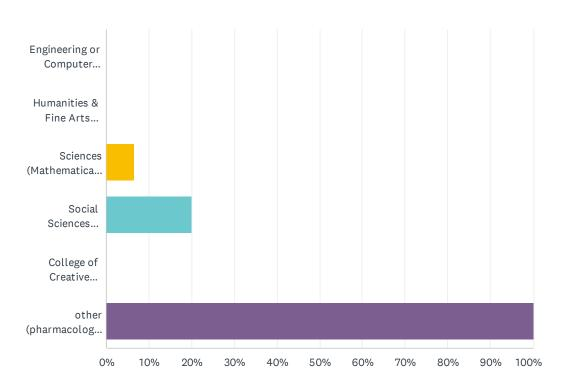
Q1 Your major is in which of the following divisions? (check all that apply)

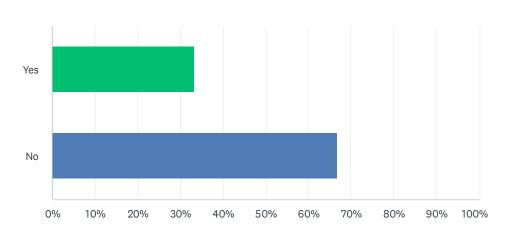




ANSWER CHOICES	RESPONSES	RESPONSES	
Engineering or Computer Science	0.00%	0	
Humanities & Fine Arts (History, Film Studies, Philosophy, etc.)	0.00%	0	
Sciences (Mathematical, Life, Physical)	6.67%	1	
Social Sciences (Economics, Communication, Anthropology, etc.)	20.00%	3	
College of Creative Studies	0.00%	0	
other (pharmacology, actuarial science, etc.)	100.00%	15	
Total Respondents: 15			

Q2 Were you a transfer student?

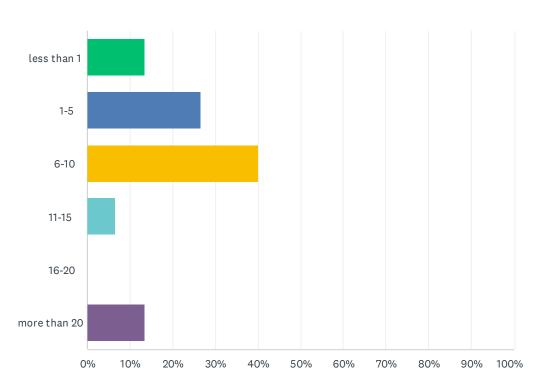
Answered: 15 Skipped: 0



ANSWER CHOICES	RESPONSES	
Yes	33.33%	5
No	66.67%	10
TOTAL		15

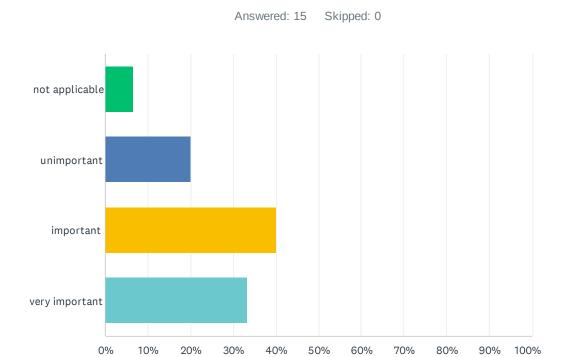
Q3 On average, how many hours per week did you spend in the Library's physical spaces?





ANSWER CHOICES	RESPONSES	
less than 1	13.33%	2
1-5	26.67%	4
6-10	40.00%	6
11-15	6.67%	1
16-20	0.00%	0
more than 20	13.33%	2
TOTAL		15

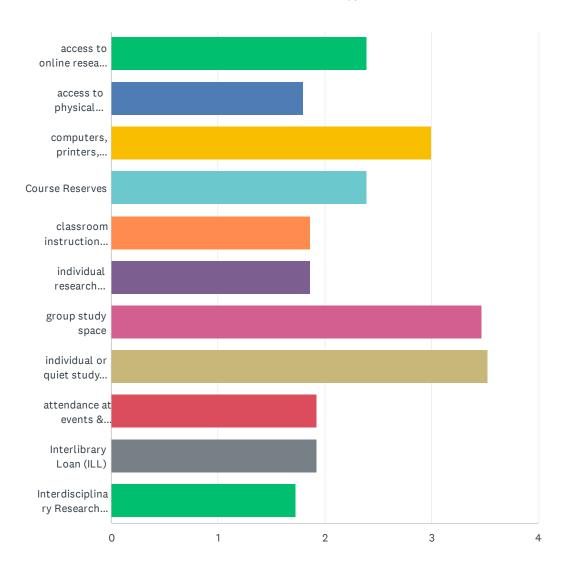
Q4 On the whole, how important do you feel the Library was to your success at UCSB?



ANSWER CHOICES	RESPONSES	
not applicable	6.67%	1
unimportant	20.00%	3
important	40.00%	6
very important	33.33%	5
TOTAL		15

Q5 How would you characterize the value of these Library services and programs to your success as a student at UCSB?



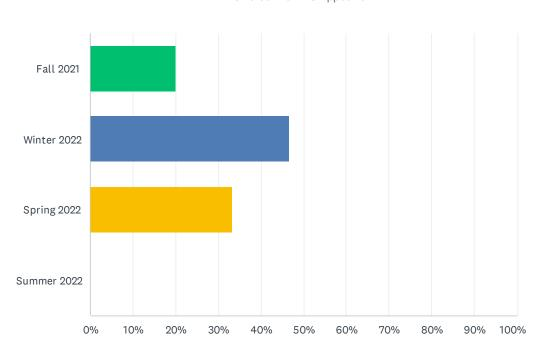


UCSB Library Survey - Graduating Students 2021-2022

	NOT APPLICABLE	UNIMPORTANT	IMPORTANT	VERY IMPORTANT	TOTAL	WEIGHTED AVERAGE
access to online research materials	33.33% 5	20.00%	20.00%	26.67% 4	15	2.40
access to physical research materials	53.33% 8	26.67% 4	6.67% 1	13.33%	15	1.80
computers, printers, scanners, wireless, Library laptops	13.33%	6.67% 1	46.67% 7	33.33% 5	15	3.00
Course Reserves	26.67% 4	26.67% 4	26.67% 4	20.00%	15	2.40
classroom instruction taught by a librarian	40.00% 6	40.00% 6	13.33%	6.67%	15	1.87
individual research assistance from a librarian	53.33% 8	20.00%	13.33%	13.33%	15	1.87
group study space	6.67%	0.00%	33.33% 5	60.00%	15	3.47
individual or quiet study space	6.67%	0.00%	26.67% 4	66.67% 10	15	3.53
attendance at events & exhibitions (including UCSB Reads program)	33.33% 5	46.67% 7	13.33%	6.67%	15	1.93
Interlibrary Loan (ILL)	46.67% 7	33.33% 5	0.00%	20.00%	15	1.93
Interdisciplinary Research Collaboratory	60.00%	20.00%	6.67% 1	13.33%	15	1.73

Q7 When did you graduate?

Answered: 15 Skipped: 0



ANSWER CHOICES	RESPONSES	
Fall 2021	20.00%	3
Winter 2022	46.67%	7
Spring 2022	33.33%	5
Summer 2022	0.00%	0
TOTAL		15