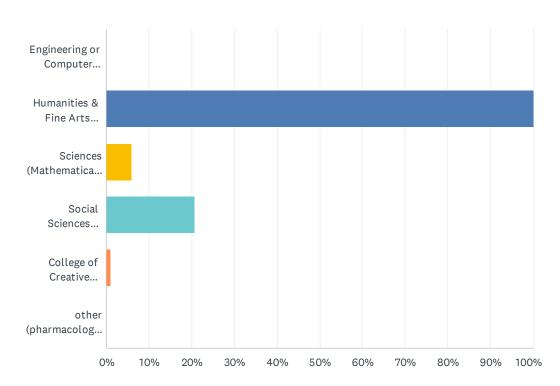
Q1 Your major is in which of the following divisions? (check all that apply)

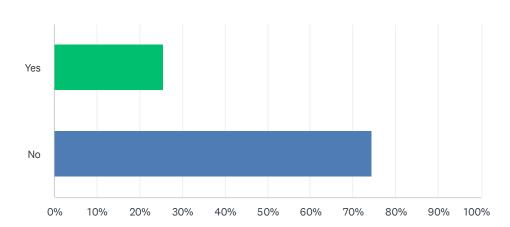




| ANSWER CHOICES | RESPONSES | |
|--|------------|----|
| Engineering or Computer Science | 0.00% | 0 |
| Humanities & Fine Arts (History, Film Studies, Philosophy, etc.) | 100.00% 10 | 02 |
| Sciences (Mathematical, Life, Physical) | 5.88% | 6 |
| Social Sciences (Economics, Communication, Anthropology, etc.) | 20.59% 2 | 21 |
| College of Creative Studies | 0.98% | 1 |
| other (pharmacology, actuarial science, etc.) | 0.00% | 0 |
| Total Respondents: 102 | | |

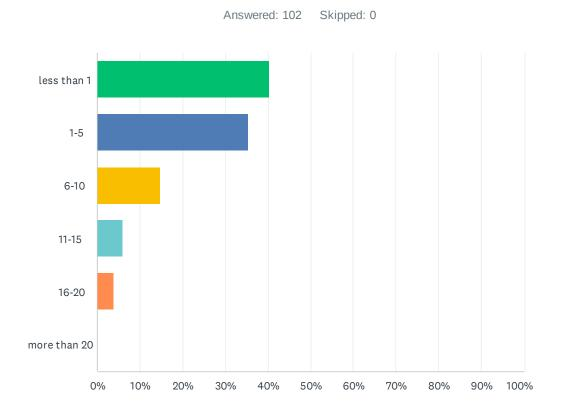
Q2 Were you a transfer student?

Answered: 102 Skipped: 0



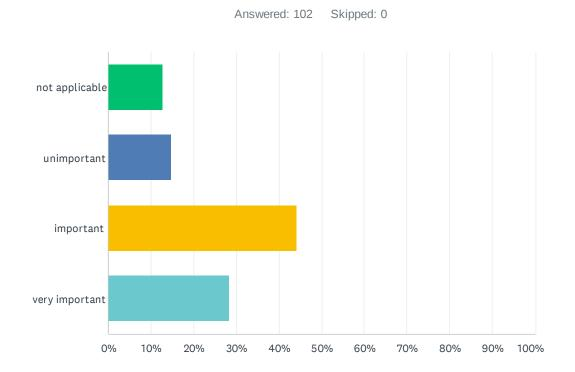
| ANSWER CHOICES | RESPONSES | |
|----------------|-----------|-----|
| Yes | 25.49% | 26 |
| No | 74.51% | 76 |
| TOTAL | | 102 |

Q3 On average, how many hours per week did you spend in the Library's physical spaces?



| ANSWER CHOICES | RESPONSES | |
|----------------|-----------|-----|
| less than 1 | 40.20% | 41 |
| 1-5 | 35.29% | 36 |
| 6-10 | 14.71% | 15 |
| 11-15 | 5.88% | 6 |
| 16-20 | 3.92% | 4 |
| more than 20 | 0.00% | 0 |
| TOTAL | | 102 |

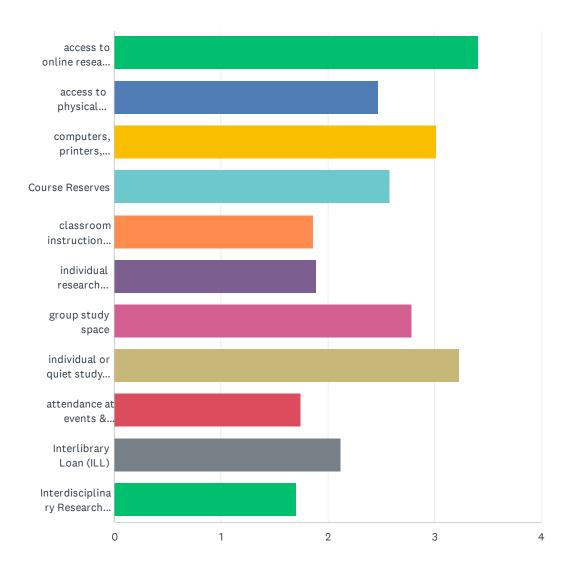
Q4 On the whole, how important do you feel the Library was to your success at UCSB?



| ANSWER CHOICES | RESPONSES | |
|----------------|-----------|-----|
| not applicable | 12.75% | 13 |
| unimportant | 14.71% | 15 |
| important | 44.12% | 45 |
| very important | 28.43% | 29 |
| TOTAL | | 102 |

Q5 How would you characterize the value of these Library services and programs to your success as a student at UCSB?





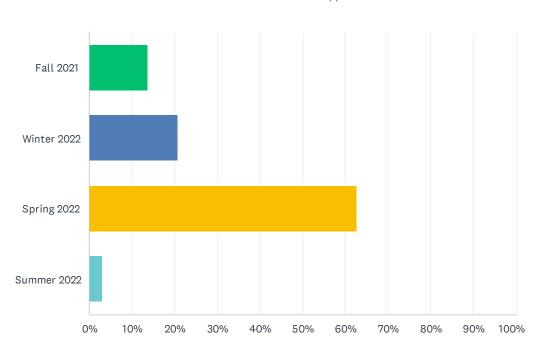
UCSB Library Survey - Graduating Students 2021-2022

| | NOT APPLICABLE | UNIMPORTANT | IMPORTANT | VERY IMPORTANT | TOTAL | WEIGHTED AVERAGE |
|---|-------------------|--------------|--------------|-------------------|-------|---------------------|
| access to online research materials | 7.84% 8 | 3.92% 4 | 27.45% 28 | 60.78% 62 | 102 | 3.41 |
| access to physical research materials | 25.49% 26 | 22.55% 23 | 31.37% 32 | 20.59% 21 | 102 | 2.47 |
| computers, printers, scanners, wireless, Library laptops | 12.87% 13 | 7.92% 8 | 43.56% 44 | 35.64% 36 | 101 | 3.02 |
| Course Reserves | 24.51% 25 | 18.63% 19 | 31.37% 32 | 25.49% 26 | 102 | 2.58 |
| classroom instruction taught by a librarian | 50.98% 52 | 18.63% 19 | 22.55% 23 | 7.84% 8 | 102 | 1.87 |
| individual research assistance from a librarian | 51.96% 53 | 18.63% 19 | 17.65% 18 | 11.76% 12 | 102 | 1.89 |
| group study space | 20.59% 21 | 11.76% 12 | 35.29% 36 | 32.35% 33 | 102 | 2.79 |
| individual or quiet study space | 10.78% 11 | 5.88% 6 | 33.33% 34 | 50.00% 51 | 102 | 3.23 |
| attendance at events & exhibitions (including UCSB Reads program) | 54.46% 55 | 22.77% 23 | 15.84% 16 | 6.93% 7 | 101 | 1.75 |
| Interlibrary Loan (ILL) | 48.04% 49 | 14.71% 15 | 14.71% 15 | 22.55% 23 | 102 | 2.12 |
| Interdisciplinary Research Collaboratory | 61.39% 62 | 17.82% 18 | 8.91% 9 | 11.88% 12 | 101 | 1.71 |

| # | OTHER (PLEASE SPECIFY) | DATE |
|---|--|--------------------|
| 1 | The library allowed me to succeed. | 3/7/2022 5:47 PM |
| 2 | Device chargers and outlets are very important | 11/15/2021 4:50 PM |

Q7 When did you graduate?





| ANSWER CHOICES | RESPONSES | |
|----------------|-----------|-----|
| Fall 2021 | 13.73% | 14 |
| Winter 2022 | 20.59% | 21 |
| Spring 2022 | 62.75% | 64 |
| Summer 2022 | 2.94% | 3 |
| TOTAL | | 102 |