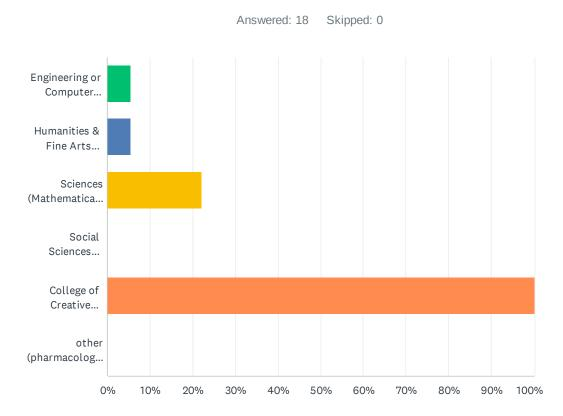
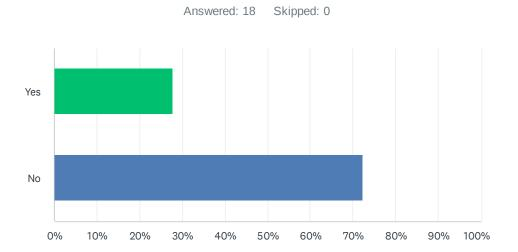
Q1 Your major is in which of the following divisions? (check all that apply)



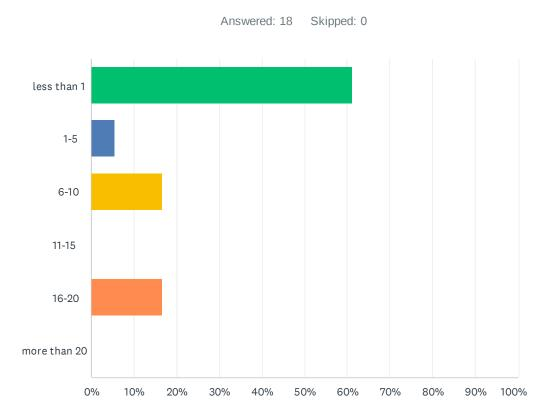
ANSWER CHOICES	RESPONSES	
Engineering or Computer Science	5.56%	1
Humanities & Fine Arts (History, Film Studies, Philosophy, etc.)	5.56%	1
Sciences (Mathematical, Life, Physical)	22.22%	4
Social Sciences (Economics, Communication, Anthropology, etc.)	0.00%	0
College of Creative Studies	100.00%	18
other (pharmacology, actuarial science, etc.)	0.00%	0
Total Respondents: 18		



Q2 Were you a transfer student?

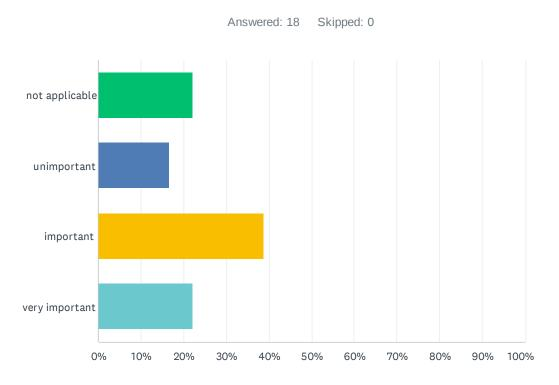
ANSWER CHOICES	RESPONSES	
Yes	27.78%	5
No	72.22%	13
TOTAL		18

Q3 On average, how many hours per week did you spend in the Library's physical spaces?



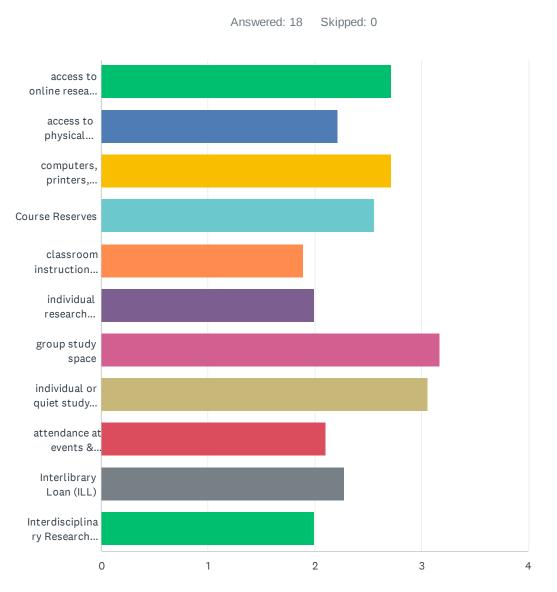
ANSWER CHOICES	RESPONSES	
less than 1	61.11%	11
1-5	5.56%	1
6-10	16.67%	3
11-15	0.00%	0
16-20	16.67%	3
more than 20	0.00%	0
TOTAL		18

Q4 On the whole, how important do you feel the Library was to your success at UCSB?



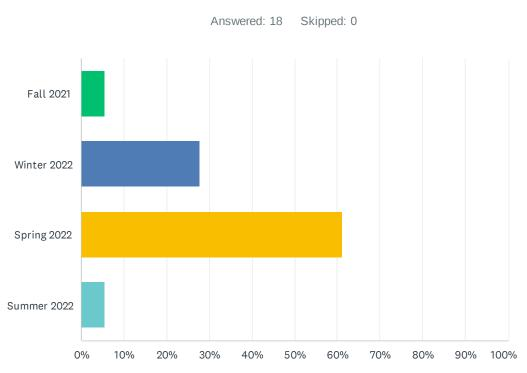
ANSWER CHOICES	RESPONSES
not applicable	22.22% 4
unimportant	16.67% 3
important	38.89% 7
very important	22.22% 4
TOTAL	18

Q5 How would you characterize the value of these Library services and programs to your success as a student at UCSB?



UCSB Library Survey - Graduating Students 2021-2022

	NOT APPLICABLE	UNIMPORTANT	IMPORTANT	VERY IMPORTANT	TOTAL	WEIGHTED AVERAGE
access to online research materials	33.33% 6	0.00% 0	27.78% 5	38.89% 7	18	2.72
access to physical research materials	38.89% 7	16.67% 3	27.78% 5	16.67% 3	18	2.22
computers, printers, scanners, wireless, Library laptops	27.78% 5	5.56% 1	33.33% 6	33.33% 6	18	2.72
Course Reserves	33.33% 6	11.11% 2	22.22% 4	33.33% 6	18	2.56
classroom instruction taught by a librarian	55.56% 10	11.11% 2	22.22% 4	11.11% 2	18	1.89
individual research assistance from a librarian	55.56% 10	5.56% 1	22.22% 4	16.67% 3	18	2.00
group study space	16.67% 3	0.00% 0	33.33% 6	50.00% 9	18	3.17
individual or quiet study space	22.22% 4	0.00% 0	27.78% 5	50.00% 9	18	3.06
attendance at events & exhibitions (including UCSB Reads program)	44.44% 8	16.67% 3	22.22% 4	16.67% 3	18	2.11
Interlibrary Loan (ILL)	38.89% 7	16.67% 3	22.22% 4	22.22% 4	18	2.28
Interdisciplinary Research Collaboratory	55.56% 10	11.11% 2	11.11% 2	22.22% 4	18	2.00



ANSWER CHOICES	RESPONSES
Fall 2021	5.56% 1
Winter 2022	27.78% 5
Spring 2022	61.11% 11
Summer 2022	5.56% 1
TOTAL	18

Q7 When did you graduate?