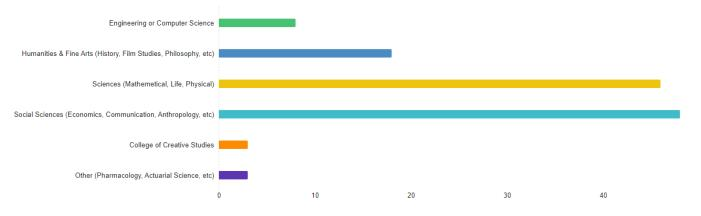
# UCSB Library Survey - Graduating Students 2024 Division: Sciences (Mathematical, Life, Physical)

### Q1 - Your major is in which of the following divisions? (check all that apply)



### Q1 - Your major is in which of the following divisions? (check all that apply)

Field	Choice Count
Engineering or Computer Science	6.35% 8
Humanities & Fine Arts (History, Film Studies, Philosophy, etc)	14.29% <b>18</b>
Sciences (Mathemetical, Life, Physical)	36.51% 46
Social Sciences (Economics, Communication, Anthropology, etc)	38.10% 48
College of Creative Studies	2.38% <b>3</b>
Other (Pharmacology, Actuarial Science, etc)	2.38% 3

#### Q2 - Were you a Transfer student?

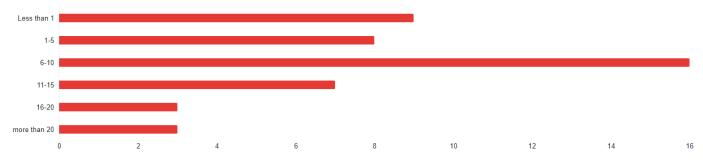


### Q2 - Were you a Transfer student?


Field	Choice Count
No	87% 39
Yes	13% <b>6</b>
Total	45

## UCSB Library Survey - Graduating Students 2024 Division: Sciences (Mathematical, Life, Physical)

## Q3 - On average, how many hours per week did you spend in the Library's physical spaces?







Q4 - On the whole, how important do you feel the Library was to your success at UCSB?

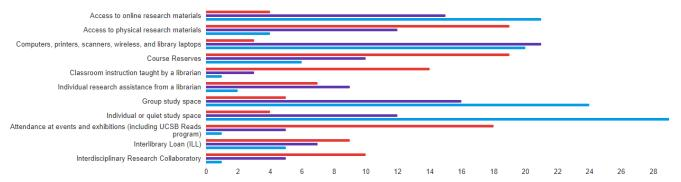


### Q4 - On the whole, how important do you feel the Library was to your success at UCSB?

Field	Choice Count
Not at all important	7% 3
Slightly important	13% 6
Moderately important	26% <b>12</b>
Very important	43% 20
Extremely important	11% 5
Total	46

# UCSB Library Survey - Graduating Students 2024 Division: Sciences (Mathematical, Life, Physical)

### Q5 - How would you characterize the value of these Library services and programs...



Q5 - How would you characterize the value of these Library services and programs...

Field	Unimportant	Important	Very Important
Access to online research materials	4	15	21
Access to physical research materials	19	12	4
Computers, printers, scanners, wireless, and library laptops	3	21	20
Course Reserves	19	10	6
Classroom instruction taught by a librarian	14	3	1
Individual research assistance from a librarian	7	9	2
Group study space	5	16	24
Individual or quiet study space	4	12	29
Attendance at events and exhibitions (including UCSB Reads program)	18	5	1
Interlibrary Loan (ILL)	9	7	5
Interdisciplinary Research Collaboratory	10	5	1