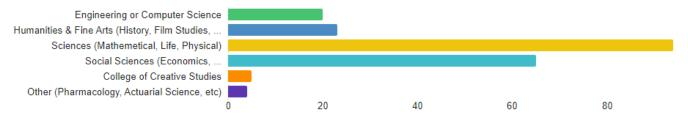
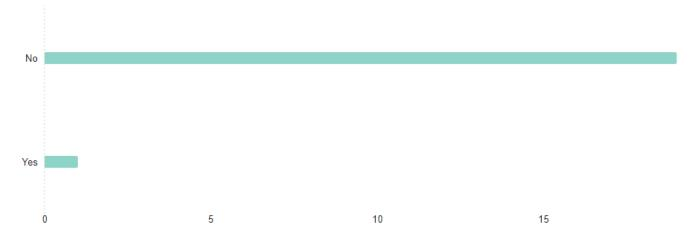
### Q1 - Your major is in which of the following divisions? (check all that apply)



### Q1 - Your major is in which of the following divisions? (check all that apply)

Field	Choice Count
Engineering or Computer Science	9.48% 20
Humanities & Fine Arts (History, Film Studies, Philosophy, etc)	10.90% 23
Sciences (Mathemetical, Life, Physical)	44.55% 94
Social Sciences (Economics, Communication, Anthropology, etc)	30.81% 65
College of Creative Studies	2.37% 5
Other (Pharmacology, Actuarial Science, etc)	1.90% 4
Total	211

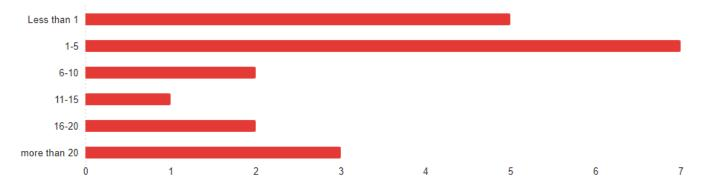
# Q2 - Were you a Transfer student?




## Q2 - Were you a Transfer student?

Field	Choice Count	İ
No	95% 19	1
Yes	5% 1	
Total	20	1


#### Q3 - On average, how many hours per week did you spend in the Library's physical spaces?



### Q3 - On average, how many hours per week did you spend in the Library's physical spaces?



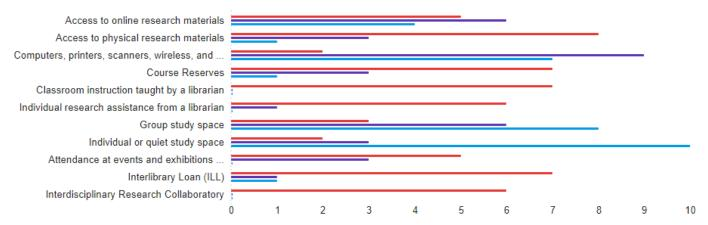
### Q4 - On the whole, how important do you feel the Library was to your success at UCSB?



#### Q4 - On the whole, how important do you feel the Library was to your success at UCSB?

Field	Choice Count
Not at all important	15% 3
Slightly important	25% 5
Moderately important	20% 4
Very important	15% 3
Extremely important	25% 5
Total	20

# Q5 - How would you characterize the value of these Library services and programs...



### Q5 - How would you characterize the value of these Library services and programs...

Field	Unimportant	Important	Very Important
Access to online research materials	5	6	4
Access to physical research materials	8	3	1
Computers, printers, scanners, wireless, and library laptops	2	9	7
Course Reserves	7	3	1
Classroom instruction taught by a librarian	7	0	0
Individual research assistance from a librarian	6	1	0
Group study space	3	6	8
Individual or quiet study space	2	3	10
Attendance at events and exhibitions (including UCSB Reads program)	5	3	0
Interlibrary Loan (ILL)	7	1	1
Interdisciplinary Research Collaboratory	6	0	0