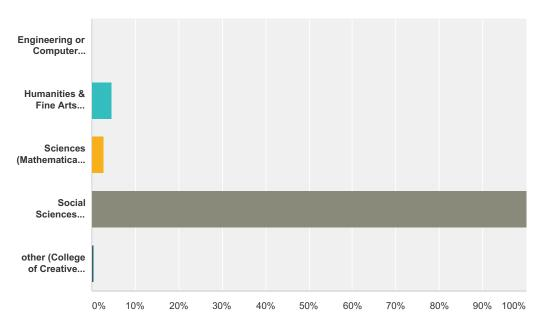
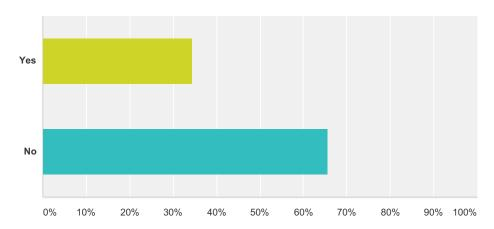
Q1 Your major is in which of the following divisions?



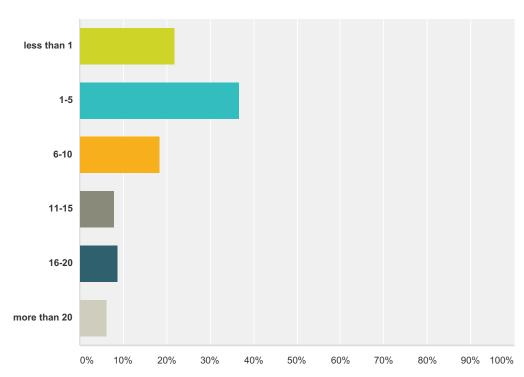
Answer Choices	Responses	
Engineering or Computer Science	0.00%	0
Humanities & Fine Arts (History, Film Studies, Philosophy, etc.)	4.51%	13
Sciences (Mathematical, Life, Physical)	2.78%	8
Social Sciences (Economics, Communication, Anthropology, etc.)	100.00%	288
other (College of Creative Studies, etc.)	0.35%	1
Total Respondents: 288		

Q2 Were you a transfer student?



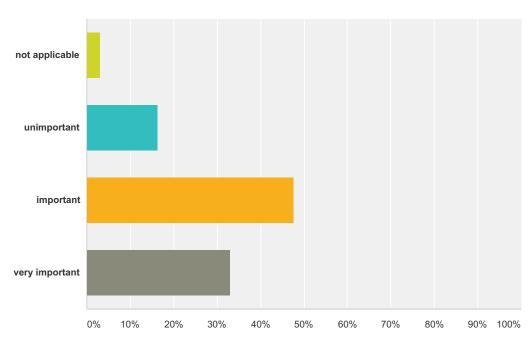
Answer Choices	Responses	
Yes	34.38%	99
No	65.63%	189
Total		288

Q3 On average, how many hours per week did you spend in the Library's physical spaces?



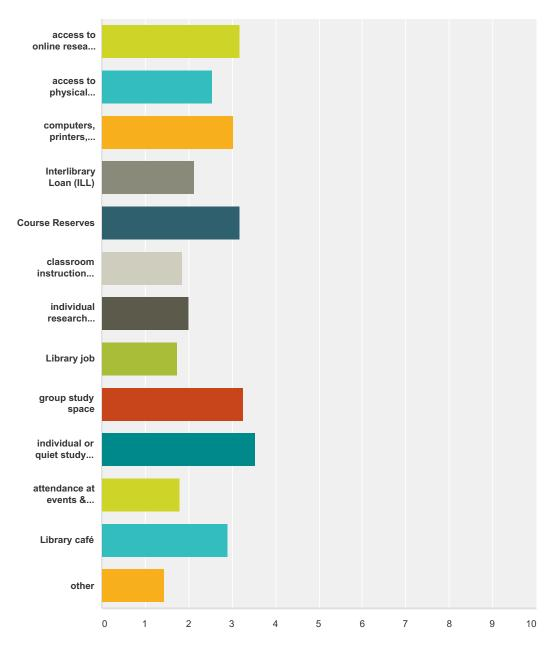
Answer Choices	Responses	
less than 1	21.88%	63
1-5	36.81%	106
6-10	18.40%	53
11-15	7.99%	23
16-20	8.68%	25
more than 20	6.25%	18
Total		288

Q4 On the whole, how important do you feel the Library was to your success at UCSB?



Answer Choices	Responses	
not applicable	3.13%	9
unimportant	16.32%	47
important	47.57%	137
very important	32.99%	95
Total		288

Q5 How would you characterize the value of these Library services and programs to your success as a student at UCSB?



	not applicable	unimportant	important	very important	Total	Weighted Average
access to online research materials	9.72%	7.99%	37.15%	45.14%		
	28	23	107	130	288	3.18
access to physical research materials	19.51%	29.27%	29.27%	21.95%		
	56	84		2.54		
computers, printers, scanners, wireless, Library laptops	10.76%	14.93%	35.07%	39.24%		
	31	43	101	113	288	3.03

UCSB Library Survey - Graduating Students 2017

Interlibrary Loan (ILL)	42.36%	22.22%	15.97%	19.44%		
monitory Loan (ILL)	122	64	46	56	288	2.
Course Reserves	11.11%	12.15%	25.69%	51.04%		
	32	35	74	147	288	3
classroom instruction taught by a librarian	47.74%	26.13%	19.16%	6.97%		
.	137	75	55	20	287	1
individual research assistance from a librarian	43.75%	22.22%	24.31%	9.72%		
	126	64	70	28	288	2
Library job	59.23%	18.47%	12.20%	10.10%		
	170	53	35	29	287	
group study space	4.91%	8.07%	44.56%	42.46%		
	14	23	127	121	285	;
individual or quiet study space	1.74%	6.60%	28.47%	63.19%		
	5	19	82	182	288	
attendance at events & exhibitions (including UCSB Reads	50.00%	27.08%	15.97%	6.94%		
program)	144	78	46	20	288	
Library café	11.81%	18.06%	38.19%	31.94%		
	34	52	110	92	288	
other	78.69%	7.65%	4.92%	8.74%		
	144	14	9	16	183	