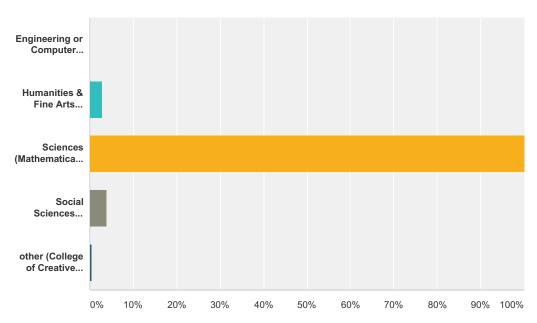
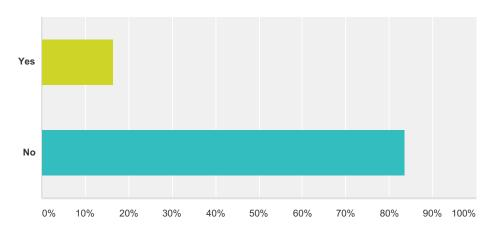
Q1 Your major is in which of the following divisions?



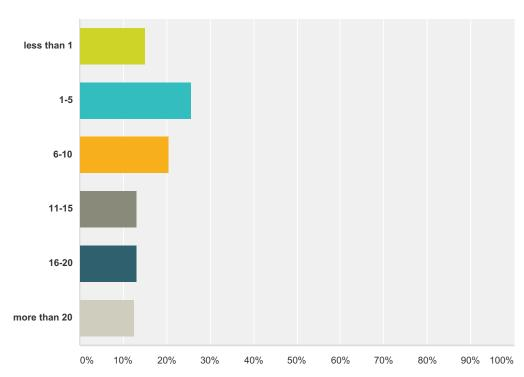
Answer Choices	Responses	
Engineering or Computer Science	0.00%	0
Humanities & Fine Arts (History, Film Studies, Philosophy, etc.)	2.91%	6
Sciences (Mathematical, Life, Physical)	100.00%	206
Social Sciences (Economics, Communication, Anthropology, etc.)	3.88%	8
other (College of Creative Studies, etc.)	0.49%	1
Total Respondents: 206		

Q2 Were you a transfer student?



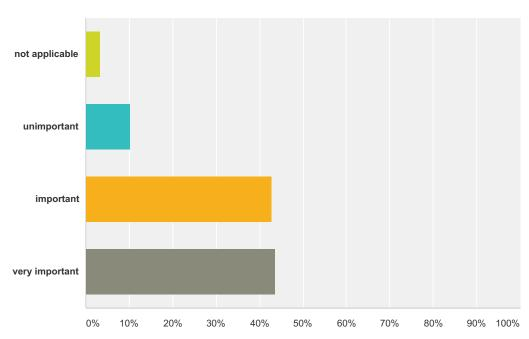
Answer Choices	Responses	
Yes	16.50%	34
No	83.50%	172
Total		206

Q3 On average, how many hours per week did you spend in the Library's physical spaces?



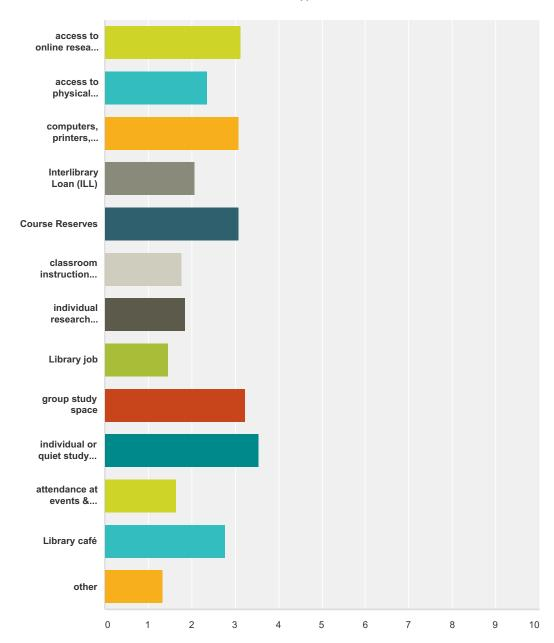
Answer Choices	Responses
less than 1	15.05% 31
1-5	25.73% 53
6-10	20.39% 42
11-15	13.11% 27
16-20	13.11% 27
more than 20	12.62% 26
Total	206

Q4 On the whole, how important do you feel the Library was to your success at UCSB?



Answer Choices	Responses	
not applicable	3.40%	7
unimportant	10.19%	21
important	42.72%	88
very important	43.69%	90
Total		206

Q5 How would you characterize the value of these Library services and programs to your success as a student at UCSB?



	not applicable	unimportant	important	very important	Total	Weighted Average
access to online research materials	10.68%	8.25%	37.38%	43.69%		
	22	17	77	90	206	3.14
access to physical research materials	21.84%	33.50%	32.04%	12.62%		
	45	69	66	26	206	2.35
computers, printers, scanners, wireless, Library laptops	6.80%	15.53%	39.32%	38.35%		
	14	32	81	79	206	3.09

UCSB Library Survey - Graduating Students 2017

Interlibrary Loan (ILL)	43.20%	20.39%	22.33%	14.08%		
	89	42	46	29	206	2.0
Course Reserves	11.27%	12.25%	32.84%	43.63%		
	23	25	67	89	204	3.0
classroom instruction taught by a librarian	49.27%	28.78%	17.07%	4.88%		
	101	59	35	10	205	1.7
individual research assistance from a librarian	50.49%	21.36%	20.39%	7.77%		
	104	44	42	16	206	1.
Library job	72.06%	15.20%	6.86%	5.88%		
	147	31	14	12	204	1.
group study space	7.84%	6.86%	39.71%	45.59%		
	16	14	81	93	204	3.
individual or quiet study space	4.39%	4.39%	24.39%	66.83%		
	9	9	50	137	205	3.
attendance at events & exhibitions (including UCSB Reads	54.85%	30.10%	10.19%	4.85%		
program)	113	62	21	10	206	1.
Library café	13.11%	19.42%	44.66%	22.82%		
	27	40	92	47	206	2
other	81.97%	7.38%	4.92%	5.74%		
	100	9	6	7	122	1.