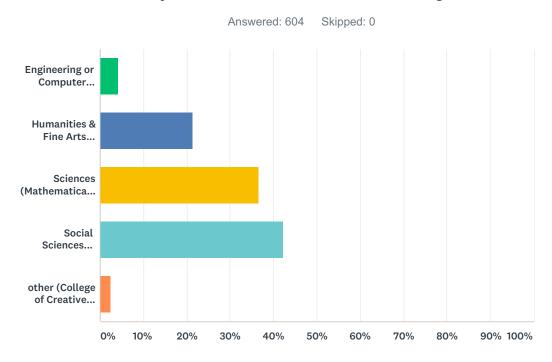
### Q1 Your major is in which of the following divisions?



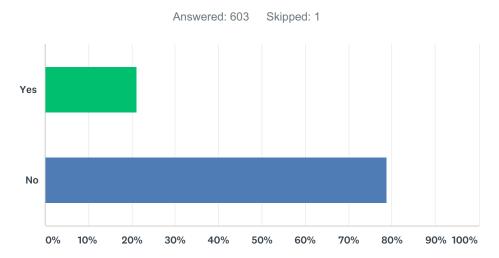
ANSWER CHOICES	RESPONSES
Engineering or Computer Science	4.14% 25
Humanities & Fine Arts (History, Film Studies, Philosophy, etc.)	21.36% 129
Sciences (Mathematical, Life, Physical)	36.59% 221
Social Sciences (Economics, Communication, Anthropology, etc.)	42.22% 255
other (College of Creative Studies, etc.)	2.48% 15
Total Respondents: 604	

1       Environmental Studies       5/20/2018 12:48         2       Letters & Science       5/17/2018 2:33 A         3       Pharmacology       5/16/2018 7:36 F         4       Applied Psychology       5/16/2018 5:00 F         5       Psychology       5/16/2018 4:57 F         6       Environmental Studies       5/16/2018 4:48 F         7       Geography (It kinda fits all the rest of the categories).       5/16/2018 4:47 F         8       CCS Biochem       5/16/2018 4:42 F	M M
3       Pharmacology       5/16/2018 7:36 F         4       Applied Psychology       5/16/2018 5:00 F         5       Psychology       5/16/2018 4:57 F         6       Environmental Studies       5/16/2018 4:48 F         7       Geography (It kinda fits all the rest of the categories).       5/16/2018 4:47 F	M
4 Applied Psychology 5/16/2018 5:00 F 5 Psychology 5/16/2018 4:57 F 6 Environmental Studies 5/16/2018 4:48 F 7 Geography (It kinda fits all the rest of the categories). 5/16/2018 4:47 F	
5 Psychology 5/16/2018 4:57 F 6 Environmental Studies 5/16/2018 4:48 F 7 Geography (It kinda fits all the rest of the categories). 5/16/2018 4:47 F	
6 Environmental Studies 5/16/2018 4:48 F 7 Geography (It kinda fits all the rest of the categories). 5/16/2018 4:47 F	IVI
7 Geography (It kinda fits all the rest of the categories). 5/16/2018 4:47 F	М
- Coography (it failed the all the foot of the categories).	M
8 CCS Biochem 5/16/2018 4:42 F	М
	M
9 Black Studies 3/13/2018 11:10	AM
10 double in Psych and Comm 3/13/2018 10:54	AM
11 CCS Chemistry 3/13/2018 10:39	AM
12 College of Creative Studies Chemistry 3/7/2018 9:45 PN	1
13 Econ/Acct & GEOG (GIS) 12/9/2017 9:20 F	•

### UCSB Library Survey - Graduating Students 2017-2018

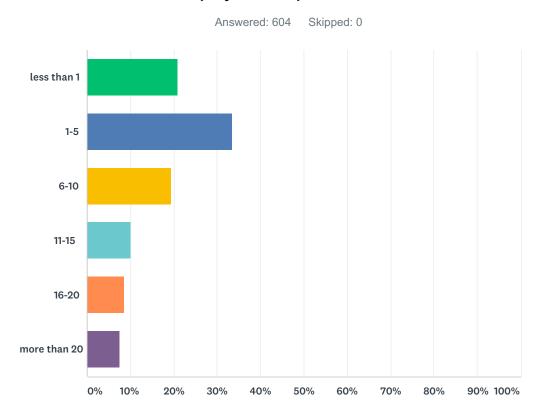
14	Actuarial Sceince	12/8/2017 3:35 PM
15	CCS Chemistry	12/8/2017 2:40 PM
16	CCS Music Composition	12/8/2017 2:36 PM
17	CCS	11/15/2017 1:51 PM

## Q2 Were you a transfer student?



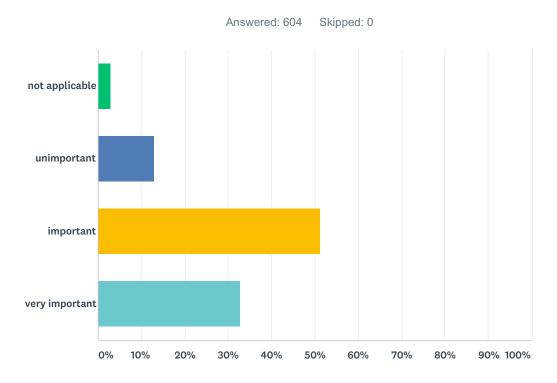
ANSWER CHOICES	RESPONSES	
Yes	21.23%	128
No	78.77%	475
TOTAL		603

# Q3 On average, how many hours per week did you spend in the Library's physical spaces?



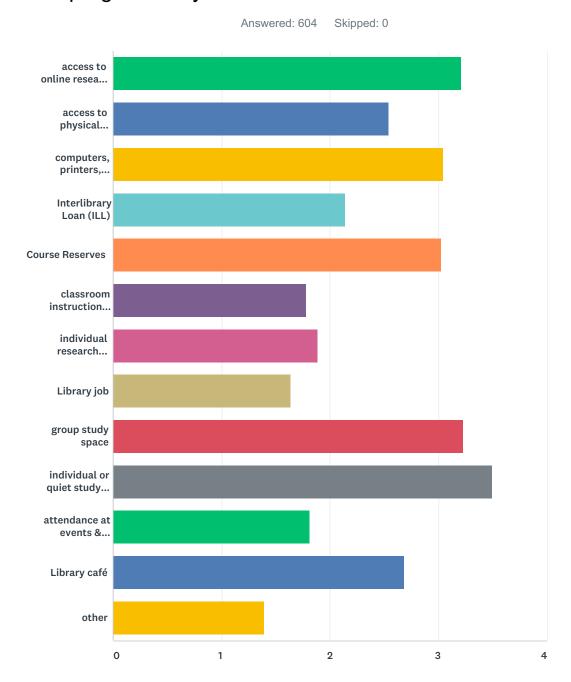
ANSWER CHOICES	RESPONSES	
less than 1	20.86%	126
1-5	33.44%	202
6-10	19.54%	118
11-15	10.10%	61
16-20	8.61%	52
more than 20	7.45%	45
TOTAL		604

## Q4 On the whole, how important do you feel the Library was to your success at UCSB?



ANSWER CHOICES	RESPONSES	
not applicable	2.98%	18
unimportant	12.91%	78
important	51.16%	309
very important	32.95%	199
TOTAL		604

# Q5 How would you characterize the value of these Library services and programs to your success as a student at UCSB?



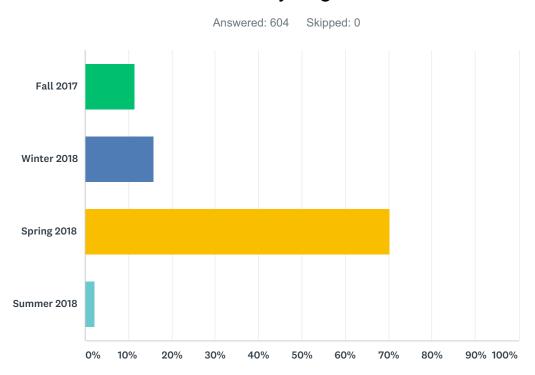
	NOT APPLICABLE	UNIMPORTANT	IMPORTANT	VERY IMPORTANT	TOTAL	WEIGHTED AVERAGE
access to online research materials	7.78% 47	10.10% 61	35.26% 213	46.85% 283	604	3.21
access to physical research materials	17.41% 105	29.68% 179	34.16% 206	18.74% 113	603	2.54
computers, printers, scanners, wireless, Library laptops	8.97% 54	14.45% 87	39.37% 237	37.21% 224	602	3.05

#### UCSB Library Survey - Graduating Students 2017-2018

Interlibrary Loan (ILL)	40.63%	20.90%	22.39%	16.09%		
	245	126	135	97	603	2.14
Course Reserves	11.22%	15.91%	31.99%	40.87%		
	67	95	191	244	597	3.03
classroom instruction taught by a librarian	49.92%	26.96%	18.30%	4.83%		
	300	162	110	29	601	1.78
individual research assistance from a	48.25%	21.63%	22.80%	7.32%		
librarian	290	130	137	44	601	1.89
Library job	62.62%	18.44%	11.46%	7.48%		
	377	111	69	45	602	1.64
group study space	6.70%	9.88%	37.02%	46.40%		
	40	59	221	277	597	3.23
individual or quiet study space	3.65%	5.65%	28.24%	62.46%		
	22	34	170	376	602	3.50
attendance at events & exhibitions	49.17%	27.91%	14.45%	8.47%		
(including UCSB Reads program)	296	168	87	51	602	1.82
Library café	16.81%	21.46%	38.10%	23.63%		
	101	129	229	142	601	2.69
other	79.09%	8.56%	5.29%	7.05%		
	314	34	21	28	397	1.40

#	OTHER (PLEASE SPECIFY)	DATE
1	I great change in settings.	5/19/2018 6:53 PM
2	Printer	5/17/2018 2:08 PM
3	Transfer Student Center	5/17/2018 12:50 PM
4	more quiet spaces, open hours (more floors/spaces open later)	5/17/2018 2:33 AM
5	Dsp rooms	5/16/2018 11:54 PM
6	All of the other programming the library does. Also special collections.	5/16/2018 9:00 PM
7	More electrical outlets in 8th floor is needed	5/16/2018 7:11 PM
8	I had an exceptional library experienceI spent more time at the library than anywhere else during my 4 years here. The quiet floors were amazing, and the cubbies as well as tables were in great proportion to each other.	5/16/2018 7:07 PM
9	Wellness programs offered	5/16/2018 5:34 PM
10	Custodian Staff. They were always supportive and encouraging especially during lonely late night study sessions. A huge thank you to them!!!!!	5/16/2018 5:00 PM
11	anything else it helped with	5/16/2018 4:57 PM
12	The Collaboratory!	5/16/2018 4:44 PM
13	Open 24/7	5/16/2018 4:43 PM
14	OUTLETS	5/16/2018 4:41 PM
15	being open 24/7 and having internet, and a warm roof over my head.	3/13/2018 10:49 AM
16	Late night and over night hours	3/1/2018 7:57 PM
17	when the wifi is good	3/1/2018 10:52 AM
18	you should spell cafe without the accent on the "e"	12/8/2017 9:58 PM
19	Safe environment	12/8/2017 3:20 PM
20	Charging Stations	11/15/2017 2:06 PM
21	novels to check out and read for fun	11/15/2017 1:19 PM

## Q7 When did you graduate?



ANSWER CHOICES	RESPONSES	
Fall 2017	11.59%	70
Winter 2018	15.89%	96
Spring 2018	70.20%	424
Summer 2018	2.32%	14
TOTAL		604