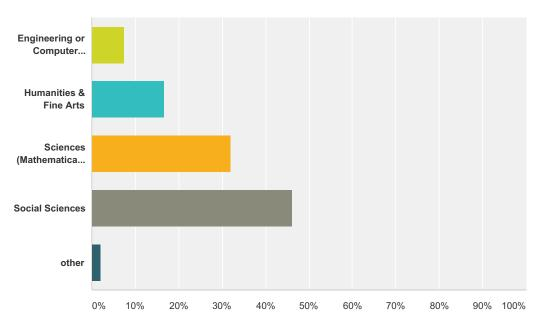
Q1 Your major is in which of the following divisions?

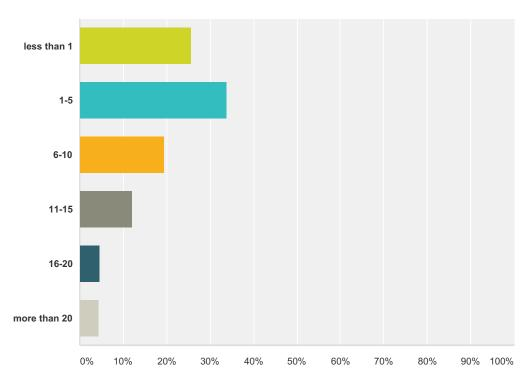
Answered: 533 Skipped: 0



Answer Choices	Responses	
Engineering or Computer Science	7.50%	40
Humanities & Fine Arts	16.70%	89
Sciences (Mathematical, Life, & Physical)	31.89%	170
Social Sciences	46.15%	246
other	2.06%	11
Total Respondents: 533		

Q2 On average, how many hours per week did you spend in the Library's physical spaces?

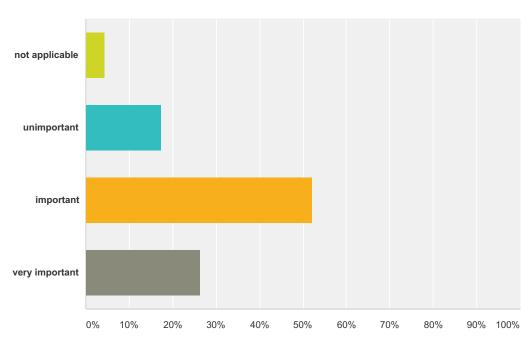
Answered: 533 Skipped: 0



Answer Choices	Responses
less than 1	25.70% 137
1-5	33.77% 180
6-10	19.32% 103
11-15	12.20% 65
16-20	4.69% 25
more than 20	4.32% 23
Total	533

Q3 On the whole, how important do you feel the Library was to your success at UCSB?





Answer Choices	Responses	
not applicable	4.32%	23
unimportant	17.26%	92
important	52.16%	278
very important	26.27%	140
Total		533

Q4 How would you characterize the value of these Library services and programs to your success as a student at UCSB?

Answered: 533 Skipped: 0

	not applicable	unimportant	important	very important	Total	Weighted Average
access to online research materials	8%	10%	35%	48%		
	41	53	185	253	532	3.22
access to physical research materials	15%	30%	35%	20%		
	80	162	184	106	532	2.5
computers, printers, scanners, wireless, Library laptops	11%	16%	35%	39%		
	57	83	186	205	531	3.0
Interlibrary Loan (ILL)	32%	21%	25%	21%		
	173	112	134	114	533	2.3
Course Reserves	12%	13%	30%	44%		
	66	70	160	236	532	3.0
Library instruction	35%	31%	26%	8%		
	186	166	138	43	533	2.0
research assistance	31%	23%	34%	12%		
	164	121	182	66	533	2.2
Library job	55%	19%	14%	11%		
	294	102	75	61	532	1.8
group study space	11%	11%	38%	40%		
	60	60	200	212	532	3.0
individual or quiet study space	5%	6%	29%	61%		
	25	32	152	324	533	3.4
attendance at events & exhibitions	43%	36%	15%	6%		
	228	191	80	33	532	1.8
Library café	14%	18%	39%	30%		
	75	94	205	158	532	2.8
UCSB Reads program	47%	27%	20%	7%		
	247	142	104	36	529	1.8
other	79%	10%	4%	7%		
	248	30	13	21	312	1.3