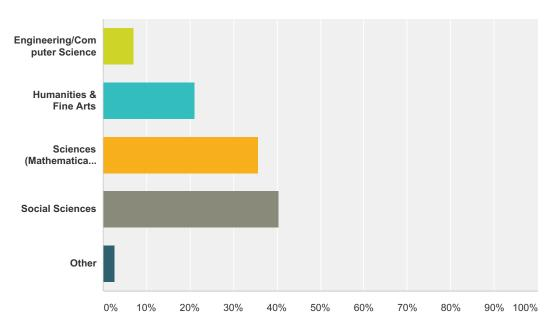
Q1 Your major is in which of the following divisions?

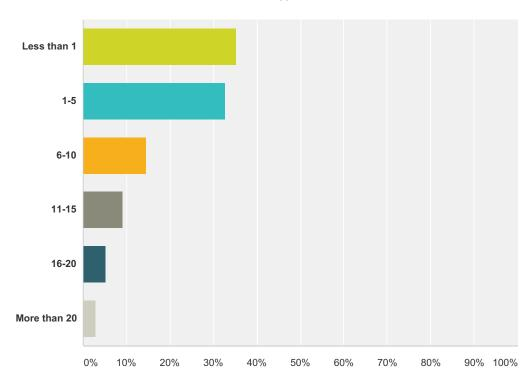
Answered: 517 Skipped: 0



swer Choices	Responses	
Engineering/Computer Science	7.16%	37
Humanities & Fine Arts	21.08%	109
Sciences (Mathematical, Life, & Physical)	35.78%	185
Social Sciences	40.43%	209
Other	2.71%	14
tal Respondents: 517		

Q2 On average, how many hours per week did you spend in the Library's physical spaces (either Davidson Library or Arts Library)?

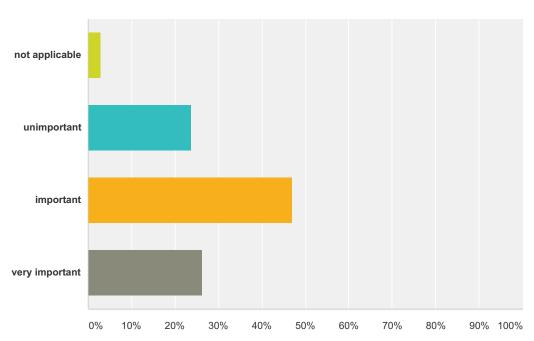
Answered: 517 Skipped: 0



Answer Choices	Responses	
Less than 1	35.20%	182
1-5	32.69%	169
6-10	14.70%	76
11-15	9.28%	48
16-20	5.22%	27
More than 20	2.90%	15
Total		517

Q3 On the whole, how important do you feel the Library was to your success at UCSB?

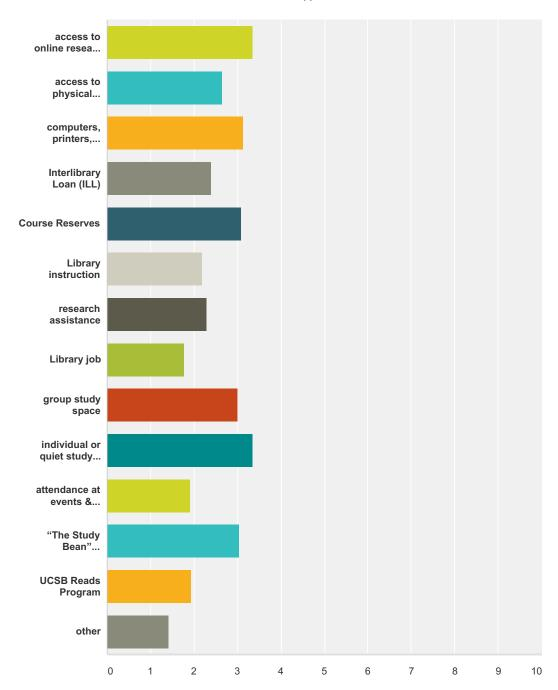
Answered: 517 Skipped: 0



Answer Choices	Responses	
not applicable	2.90%	15
unimportant	23.79%	123
important	47.00%	243
very important	26.31%	136
Total		517

Q4 How would you characterize the value of these Library services and programs to your success as a student at UCSB?

Answered: 517 Skipped: 0



	not applicable	unimportant	important	very important	Total	Weighted Average
access to online research materials	4.45% 23	8.51% 44	32.88% 170	54.16% 280	517	3.37
access to physical research materials	11.61% 60	31.33% 162	36.75% 190	20.31% 105	517	2.66

UCSB Library Survey - Graduating Students 2015

computers, printers, scanners, wireless, Library laptops	5.81% 30	16.28% 84	36.43% 188	41.47% 214	516	3.
Interlibrary Loan (ILL)	28.88%	25.00%	23.64%	22.48%		
	149	129	122	116	516	2
Course Reserves	11.05%	13.95%	28.68%	46.32%		
	57	72	148	239	516	3
Library instruction	27.96%	34.95%	27.57%	9.51%		
	144	180	142	49	515	:
research assistance	28.13%	26.95%	31.84%	13.09%		
	144	138	163	67	512	:
Library job	54.76%	21.55%	15.53%	8.16%		
•	282	111	80	42	515	
group study space	11.26%	13.79%	37.86%	37.09%		
	58	71	195	191	515	
individual or quiet study space	4.07%	10.08%	31.59%	54.26%		
	21	52	163	280	516	
attendance at events & exhibitions	37.94%	37.74%	17.51%	6.81%		
	195	194	90	35	514	
"The Study Bean" convenience store	10.08%	14.15%	36.24%	39.53%		
	52	73	187	204	516	
UCSB Reads Program	41.80%	29.88%	20.31%	8.01%		
G .	214	153	104	41	512	
other	78.84%	8.53%	5.46%	7.17%		
	231	25	16	21	293	

Q5 What else would you like us to know about your experience with the Library during your time as a student at UCSB? (Comments may be quoted anonymously in Library publications)

Answered: 227 Skipped: 290