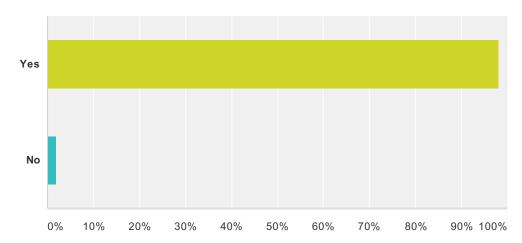
## Q1 Are you a UCSB student who graduated in 2014 or anticipates graduating in 2014?

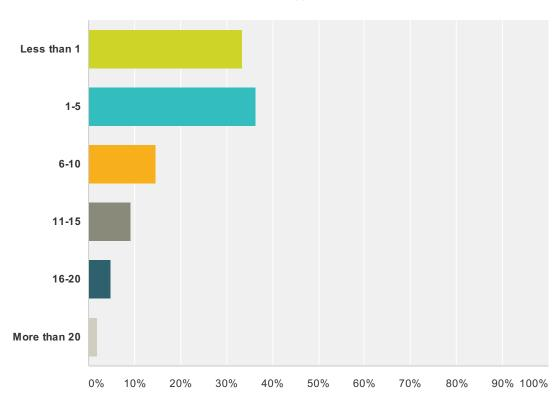
Answered: 461 Skipped: 0



Answer Choices	Responses	
Yes	98.05%	452
No	1.95%	9
Total		461

## Q2 On average, how many hours per week did you spend in the Library's physical spaces (either Davidson Library or Arts Library)?

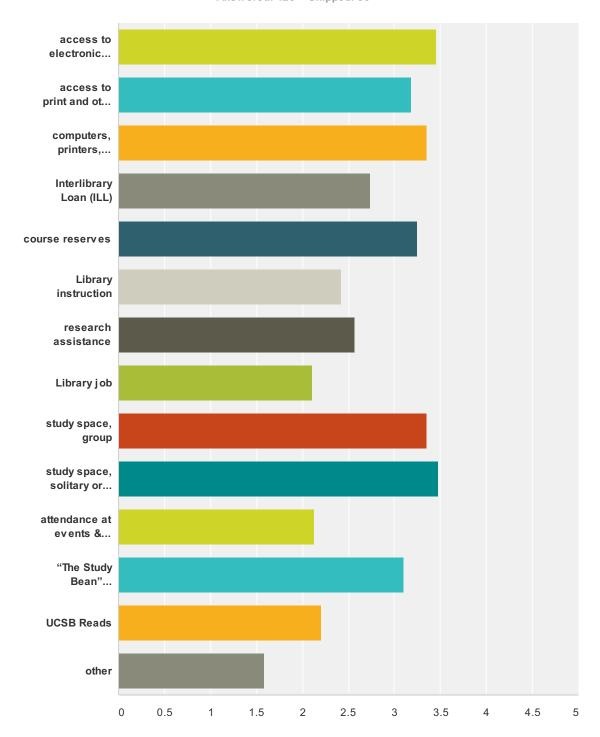
Answered: 425 Skipped: 36



Answer Choices	Responses	
Less than 1	33.41%	142
1-5	36.24%	154
6-10	14.59%	62
11-15	9.18%	39
16-20	4.71%	20
More than 20	1.88%	8
Total		425

## Q3 How would you characterize the value of these Library services and programs to your success as a student?

Answered: 425 Skipped: 36



	not applicable	unimportant	somewhat important	v ery important	Total	Av erage Rating
access to electronic research materials	6.62%	4.96%	25.53%	62.88%		
	28	21	108	266	423	3.45

## UCSB Library Survey - Graduating Students 2014

GOOD EIDI	ary Carvey	Oradadiii	g Claderilo 20			
access to print and other physical research materials	<b>7.84%</b> 33	<b>11.64%</b> 49	<b>35.15%</b> 148	<b>45.37%</b> 191	421	3.18
computers, printers, scanners, wireless, Library laptops	<b>6.62%</b> 28	<b>8.04%</b> 34	<b>29.55%</b> 125	<b>55.79%</b> 236	423	3.35
Interlibrary Loan (ILL)	<b>20.95%</b> 88	<b>19.05%</b> 80	<b>25.48%</b> 107	<b>34.52%</b> 145	420	2.74
course reserves	<b>9.88%</b> 42	<b>9.18%</b> 39	<b>26.59%</b> 113	<b>54.35%</b> 231	425	3.25
Library instruction	<b>23.11%</b> 98	<b>30.42%</b> 129	<b>27.83%</b> 118	<b>18.63%</b> 79	424	2.42
research assistance	<b>22.93%</b> 97	<b>21.51%</b> 91	<b>31.44%</b> 133	<b>24.11%</b> 102	423	2.57
Library job	<b>42.42%</b> 179	<b>21.80%</b> 92	<b>18.48%</b>	<b>17.30%</b> 73	422	2.11
study space, group	<b>6.87%</b> 29	<b>8.53%</b> 36	<b>27.01%</b> 114	<b>57.58%</b> 243	422	3.35
study space, solitary or quiet	<b>6.71%</b> 28	<b>6.47%</b> 27	<b>18.71%</b> 78	<b>68.11%</b> 284	417	3.48
attendance at events & exhibitions	<b>32.94%</b> 138	<b>34.37%</b> 144	<b>19.09%</b> 80	<b>13.60%</b> 57	419	2.13
"The Study Bean" convenience store	<b>11.19%</b> 47	<b>13.81%</b> 58	<b>28.81%</b> 121	<b>46.19%</b> 194	420	3.10
UCSB Reads	<b>32.70%</b> 138	<b>29.62%</b> 125	<b>22.99%</b> 97	<b>14.69%</b> 62	422	2.20
other	<b>70.52%</b> 177	<b>12.35%</b> 31	<b>5.18%</b>	<b>11.95%</b>	251	1.59
	1					

Q4 What else would you like us to know about your experience with the Library during your time as a student at UCSB? (Comments may be quoted anonymously in Library publications)

Answered: 163 Skipped: 298